This meeting is being recorded

System for School Success

Alaska Department of Education & Early Development Deborah Riddle, Division Operations Manager John Jones, Data Manager Brittnay Bailey, School Recognition and Support Admin

December 20, 2022





 \cdot An Excellent Education for Every Student Every Day \cdot

OUR MISSION

An excellent education for every student every day.

OUR VISION

All students will succeed in their education and work, shape worthwhile and satisfying lives for themselves, exemplify the best values of society, and be effective in improving the character and quality of the world about them.

Alaska Statute 14.03.015

Photo courtesy of Anchorage School District. Used with permission.





Purpose **DEED** exists to provide information, resources, and leadership to support an excellent education for every student every day.







Objectives

- Review the calculation process
 - Designations
 - Indicators
- School Improvement Empowerment Process
 - MTSS Approach
 - Requirements
 - State Supports & Resources





Four School Designations

- 1) Comprehensive Support and Improvement (CSI)
 - 5% of Title I schools with lowest index score (34 schools)
 - Graduation rate less than or equal to 66.67% (33 schools)
- 2) Targeted Support and Improvement (TSI) (54 schools)
 - Based on equity gap for any of nine identified student groups
- 3) Additional Targeted Support and Improvement (ATSI) (3 Schools)
 - Based on equity gap for any of nine identified student groups three years in a row
 - New in 2021-2022
- 4) Universal Support (374 Schools)

All schools are eligible for a CSI, TSI, or ATSI designation regardless of size.



 \cdot An Excellent Education for Every Student Every Day \cdot



Indicators by Grade

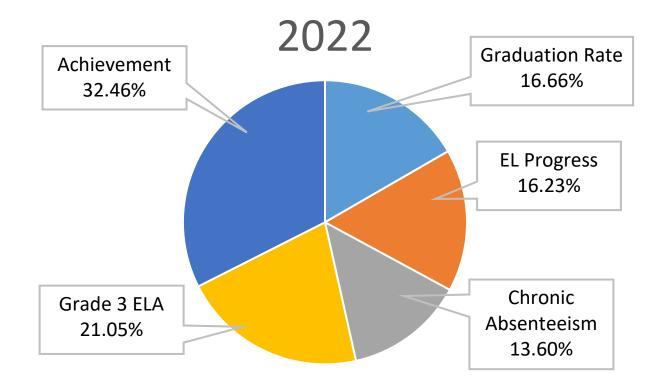
2022 only

	К	1	2	3	4	5	6	7	8	9	10	11	12
ELA and Math Proficiency				✓	✓	✓	✓	✓	✓	✓			
ELA and Math Growth					×	×	×	×	×	×			
Graduation													✓
English Learner Progress	✓	✓	✓	✓	✓	✓	✓	✓	✓	✓	✓	✓	✓
Chronic Absenteeism	✓	✓	✓	✓	✓	✓	✓	✓	✓	✓	✓	✓	✓
Grade 3 ELA Proficiency				✓									





System Weights for Indicators







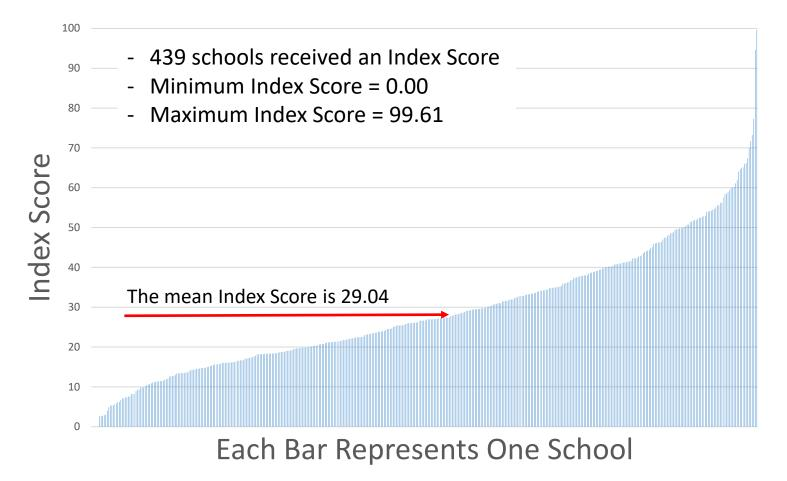
Overall School Index Value

- Requires at least two indicators
- One of the two indicators must be one of the following:
 - Academic achievement in ELA or Mathematics,
 - Four-year or five-year graduation rate, or
 - English Learner progress
 - Grade 3 ELA





2022 Index Score Distribution








TSI Performance Threshold

2021-2022 Values

What is the TSI Performance Threshold in 2022?

The lowest 5% of Title I schools have index scores ranging from 0 to 6.21.

- If a school is Title I and has an overall school index score of 6.21 or lower, it receives a designation of Comprehensive Support (Lowest 5%).
- If a school has any student group with an index score below 6.21, the school receives a designation of Targeted Support.
- A school that is TSI three years in a row receives Additional Targeted Support





0

Four School Designations

- 1) Comprehensive Support and Improvement (CSI)
 - 5% of Title I schools with lowest index score (34 schools)
 - Graduation rate less than or equal to 66.67% (33 schools)
- 2) Targeted Support and Improvement (TSI) (54 schools)
 - Based on equity gap for any of nine identified student groups
- 3) Additional Targeted Support and Improvement (ATSI) (3 Schools)
 - Based on equity gap for any of nine identified student groups three years in a row
 - New in 2021-2022
- 4) Universal Support (374 Schools)

All schools are eligible for a CSI, TSI, or ATSI designation regardless of size.



- Do NOT indicate "good" schools or "bad" schools
- Provide the state with data and guidance on how we can focus our support
- Not meant to be punitive
- Should not be seen as a shameful or stigmatizing

School Improvement is for **every** school, designated schools just get more directed support (like the MTSS framework)





Comprehensive Support and Improvement (CSI)

- Lowest 5% of Title I schools
 - Includes a Small School Review (SSR)*
- Graduation Rate less than or equal to 66.67% 4year cohort
 - Graduation Rate is a lagging indicator

Three-Year Designation Cycles





Targeted Support and Improvement (TSI)

- Any one of the nine student groups with an index value within the range of the lowest 5% designated CSI schools
- TSI Performance Threshold (6.21)

*One-Year Designation





Student Groups

- African American
- Alaska Native/American Indian
- Asian/Pacific Islander
- Caucasian
- Hispanic
- Two or More Races
- Students with Disabilities
- English Learners
- Economically Disadvantaged





Additional Targeted Support and Improvement (ATSI)

- Any of the nine student groups with an index value within the range of the lowest 5% designated CSI schools for three years in a row
- TSI Performance Threshold
- New Designation Status this year
- Will receive the same support level as CSI 5% schools





Exiting a Designation Status

- Exiting schools will NOT be expected to create a new plan for the 2023-2024 school year
- Exiting schools will continue implementation and intervention strategies as planned using the current year's funding (FY23)





Onboarding Designation Status

- Planning grant provided through 1003(a) funds
- Technical Assistance provided by School Improvement team:
 - Regular webinars
 - Open office hours
 - Cohort meetings for designated schools
 - Canvas modules on using Alaska's Empowerment Playbook





Designated Schools: Required Activities per ESEA & ESSA

- Local needs assessment/situational analysis
- An <u>improvement plan</u> responding to reasons for identification and identified needs
- Consultation of stakeholders
- Implementation of <u>evidence-based interventions</u>


Documentation for these activities are expected to be provided during ESEA Monitoring and to receive 1003(a) funding (<u>templates</u> provided by the State)





 \cdot An Excellent Education for Every Student Every Day \cdot

- School Improvement process and tool ==
 Alaska's Empowerment Playbook
- School Improvement Grant
 1003(a) grant through ESEA Title I



- Outreach webinars and one-on-one assistance from DEED's School Improvement Team
 - Webinar schedule/registration and contact info:



SRS Webpage:

education.alaska.gov/SchoolRecognition






- Alaska's Empowerment Playbook
 - Binder to be used in the planning process
 - Intended for School and Community usage
 - Guides through a thorough situational analysis
 - Program Review
 - Profile Review
 - Practice Review
 - Contains templates and tools for agendas, review forms, plans, etc.
 - A tool to be used to gather and analyze data to determine assets and build a **three-year** school improvement plan







School Improvement Grant

- 1003(a) Grant
 - Formula-based grant through Title IA
 - CSI 5% \$50,000
 - ATSI \$50,000
 - TSI \$25,000
 - CSI Grad Rate \$25,000
 - Onboarding designated schools: \$10,000 for planning year

A school improvement plan does not need to be solely funded through the 1003(a) grant.





- SRS Webpage:
 - education.alaska.gov/SchoolRecognition

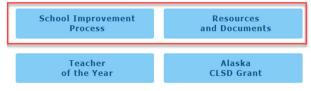


PARENTS 🗸 STUDENT LEARNING 💙 EDUCATOR & SCHOOL EXCELLENCE 🛩 FINANCE & SUPPORT SERVICES 🗸 DATA CENTER

School Recognition and Support

The School Recognition and Support (SRS) Team works to empower districts, schools, and Alaska Native Tribes to build systemic capacity for continuous school improvement.

The SRS Team supports and monitors the 1003(a) grant for School Improvement, the Comprehensive Literacy State Development (CLSD) grant, and the Teacher of the Year program.



School Improvement Webinar Series

The School Improvement team will be hosting regular webinars that cover the Empowerment Process for School Success. Some webinars will be introductory while others will be open-ended "office hour" format. To view upcoming webinars and archived webinars, please click this link.



Events

Stakeholder Engagement Panels Date TBD 2023 Meetings on School Improvement carryover spending

Workshop for CSI 5% Schools April 27, 2023 In-person meeting in Anchorage, AK at the Egan Center Meeting Details and Link

New Events Coming Soon! Watch this space...

Webinar Series School Improvement Webinars

Webinar Schedule

Webinar Title	Date / Time	Link		
System for School Success and ESSA Designation	Monday December 19 th , 9:00 am	Register for the webinar here		
System for School Success and ESSA Designation	Wednesday January 4, 9:00 am	Register for webinar here. Register for the webinar here.		
District Liaison Webinar	Thursday January 12, 9:00-10:30 am			

Subscribe to Updates

Go to GovDelivery to Subscribe to DEED updates



Questions







Contact Information



John Jones Data Manager <u>john.jones2@alaska.gov</u> 907-465-8418 Brittnay Bailey

School Recognition and Support Administrator

Brittnay.bailey@alaska.gov

907-269-6754







InDEED: Connect With Us

- education.alaska.gov
- Teacher Certification: (907) 465-2831
- Main Line: (907) 465-2800
- @AlaskaDEED on Twitter, Facebook, Instagram, Flickr, and Vimeo





The following are Reserve Slides for use in responding to technical questions:





Overall School Index Value

- Requires at least two indicators.
- One of the two indicators must be one of the following:
 - Academic achievement in ELA or Mathematics,
 - Four-year or five-year graduation rate, or
 - English Learner progress



See page 31 of Alaska's ESSA Plan



Academic Achievement

- Percentage of students with scores proficient or advanced on AK STAR and DLM
 - English language arts
 - Mathematics
- All Students Group
- Participation rate will determine the denominator
- The 80/20 rule will apply to this indicator as well

See page 21 of Alaska's ESSA Plan





Academic Growth

Requirements

- Not included in this year's accountability system
- Valid test scores on AK STAR on current and previous year
- Progressed on grade from previous year
- Enrolled in the school for a full academic year

See page 23 of Alaska's ESSA Plan





English Learner Progress

- Applicable to grades 1-12
- Full Academic Year (FAY) students only
- Percentage of FAY students who meet their growth target on ACCESS for ELLs
- Initial growth target depends on the level of proficiency at identification

See page 26 of Alaska's ESSA Plan





Chronic Absenteeism

- Points are based on the percentage of students who are NOT chronically absent
 - K-12 students enrolled in at least half of the school year
- Correspondence schools located in facilities where students are incarcerated do not have chronic absenteeism
- The 80/20 rule does not apply to chronic absenteeism

See page 28 of Alaska's ESSA Plan





Grade 3 ELA Proficiency

- Applies to grade 3 only
- Full Academic Year (FAY) students only
- Percentage of Grade 3 students proficient on the English language arts portion of AK STAR and DLM
- Denominator must include at least 95 percent of FAY students

See page 29 of Alaska's ESSA Plan





Graduation Rate- Four Year

Value Calculation

 Ratio of graduates in the four-year cohort group multiplied by 100

This indicator looks at the number of students who graduated from high school **within four years** of enrolling as ninth graders.

See page 25 of Alaska's ESSA Plan





 \cdot An Excellent Education for Every Student Every Day \cdot

Graduation Rate- Five Year

- Value Calculation
- Ratio of graduates in the five-year cohort group multiplied by 100
- This indicator looks at the number of students who graduated from high school within five years of enrolling as ninth graders.

See page 25 of Alaska's ESSA Plan





CSI Designation

- Lowest 5% of Title I Schools index value
- Graduation Rate equal to or below 66.67%







TSI Designation

• Any one of the nine possible student groups in a school score within a range of the lowest 5% of designated CSI Schools.







ATSI Designation

• Any one of the nine possible student groups in a school score within a range of the lowest 5% of designated CSI Schools for three years in a row.







Data Suppression Rules

- Minimum n-Size
- Ten (10) students are necessary for an indicator to be included in the school's accountability score and designation.

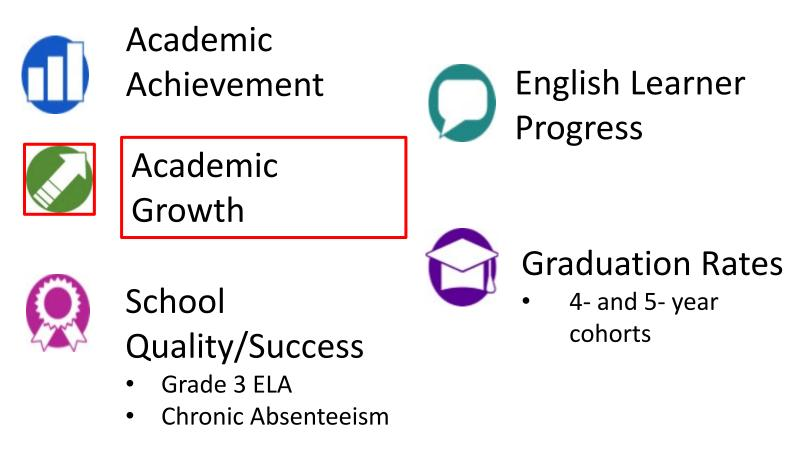
80/20 Rule

 Established to protect student privacy in Alaska's smaller schools.

Value Calculated	Indicator Value
0-20	0
20.01-79.99	Same as value calculated
80-100	100



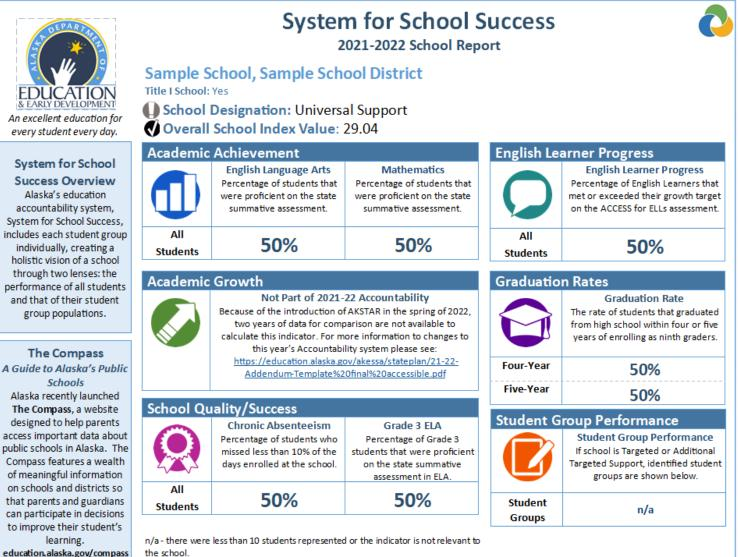
Indicators








School Designation Report





School Designation Report





How is my school designated for support?

Each year an overall school index value is calculated for each school and a school designation is assigned. There are three school designations for Alaska's schools:

- Comprehensive Support
 - Lowest 5% If the overall school index value of a school falls in the lowest 5% of Title I schools, that school receives a designation of Comprehensive Support (Lowest 5%).
 - Graduation Rate If a secondary school has a graduation rate of less than or equal 66.67%, that school
 receives a designation of Comprehensive Support (Graduation Rate).
- Targeted Support If a school has any student groups with index values under the Comprehensive Support (lowest 5%) threshold, that school receives a designation of Targeted Support.
- Additional Targeted Support Schools that are TSI for the same student group three years in a row.
- Universal Support All other schools are considered Universal Support schools.

	Which student groups are measured?	What are some questions I could ask my school?			
•	African American • Two or More Alaska Native/ Races	Where can I find more information about how my school is performing?			
•	American Indian • Students with Asian/Pacific Disabilities Islander • English Learners	What supports are being provided to my school based on its designation?			
•	Caucasian • Economically Hispanic Disadvantaged	What opportunities are available for me to be involved in my student's education?			



Measures Combine into Index Score

Each indicator noted in the table to the left is given a score for the school. <u>Note: ELA and Math Growth</u> are not part of the 2021-22 Accountability system.

In addition to looking at the whole school, each student group in a school is measured in the areas listed in the table to the left. These scores are combined and the student group is given a score.

100

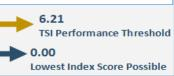
Index Scores

Highest Index Score Possible

What is the TSI Performance Threshold in 2022?

The lowest 5% of Title I schools have index scores ranging from 0 to 6.21.

- If a school is Title I and has an overall school index score of 6.21 or lower, it receives a designation of Comprehensive Support (Lowest 5%).
- If a school has any student group with an index score below 6.21, the school receives a designation of Targeted Support.
- A school that is TSI three years in a row receives Additional Targeted Support





Long-Term Goals and Measures of Interim Progress See page 15 of Alaska's ESSA Plan

- Reduce by ½ of the percent of students not proficient in ELA and Math
- 90 % graduation rate for 4-year cohort
- 93% graduation rate for 5-year cohort
- 70% of English learners make progress
- Measures of Interim Progress are calculated separately for each school





System for School Success



Companion Document for School Designations

The purpose of the System for School Success is to help schools and districts measure their performance on key indicators, identify areas for improvement, and target resources and support for all students to receive an excellent education and be prepared for college or a career after high school.

This companion document describes the System for School Success and the data used to calculate school index values. It is designed to describe the components and indicators that contribute to the System for School Success.

An excellent education for every student every doy. System for School Success Overview Alaska's education accountability system, System for School Success, Individually, creating a holistic vision of a school through two lenses: the performance of all students and that of their students



Guide to Interpreting Your Main Index Data File

group populations.

The purpose of the System for School Success is to help schools and districts measure their performance on key indicators, identify areas for improvement, and target resources and support for all students to receive an excellent education and be prepared for college or a career after high school. This guide describes the data used to calculate school index values. For additional information on any of the topics discussed here, please refer to the System for School Success Companion Document.

School Information (columns A to L):

Your district's data file contains a row for each school in your district. For each school, there are four different sections. The first section provides basic details about the school including:

- School ID,
- District ID,
- District Name,
- School Name,
- School Type,
- Grade Span,
 Enrollment,
- Title I Status
- The Foldus
- Overall Index Value (the Overall School Index Value is the sum of the school's performance points in each indicator with the appropriate enrollment weight applied), and
- Support Level and Description (Alaska has established three levels of support for its schools: comprehensive, targeted, and universal. See the Overall School Index Value section for more information).

Indicators (columns M to CZ):

The second section contains the building blocks for each indicator. These building blocks include the participation rates, numerator, denominator, value, weight, and points for each indicator and for each grade span as applicable. Some indicators are only calculated for one grade span (e.g. graduation rates are only calculated for the 7-12 grade span).

An indicator can only be calculated if there are data from ten or more students. Data from up to three school years can be aggregated to reach the number of ten or more students. When data has been aggregated to calculate an indicator's value, the value in the data file is followed by an asterisk, **.

Participation Rates: Before the academic achievement and grade 3 ELA indicators, there are three columns that indicate whether the participation rate

Alaska Department of Education & Early Development



English Learner Progress

ΔII

Students

Fc

Fi

Stu

Graduation Rates

English Learner Progress

Percentage of English Learners that

met or exceeded their growth target

on the ACCESS for ELLs assessment.

50%

Graduation Rate

System for School Success

2021-2022 School Report

Mathematics

Percentage of students that

were proficient on the state

summative assessment.

50%

n are not available to nformation to changes to rstem please see:

ssa/stateplan/21-22-

%20accessible.pdf

Grade 3 ELA

ercentage of Grade 3

n the state summative assessment in ELA.

50%

nts that were proficient

e indicator is not relevant to

Not Part of 2021-22 Accountability

Because of the introduction of AKSTAR in the spring of 2022.

1

Sample School, Sample School District

School Designation: Universal Support

English Language Arts

Percentage of students that

were proficient on the state

summative assessment.

50%

Overall School Index Value: 29.04

Academic Achievement


Title I School: Yes

ΔII

Students

Academic Growth

Page 1 of 16





Resources

Fact Sheets:

- Assessments
- Standards
- English Learners
- School Designations
 - CSI 5%
 - CSI Grad Rate
 - TSI
 - ATSI
 - Universal Support

A RESOURCE FOR EDUCATORS AND PARENTS

CSI Schools – Lowest 5%

The FACTS:

After the passage of the Every Student Succeeds Act (ESSA), each state was required to write a plan outlining how they will evaluate how well schools are doing on a variety of indicators. The System for School Success is outlined in Alaska's State Plan and describes how DEED will create school designations and what supports these schools will receive.

Indicators within the System for School Success are:

- Academic Achievement looks at the percentage of students whose performance on the state's summative assessments demonstrate the skills and knowledge of the current grade-level content in English language arts and mathematics.
- Academic Growth looks at the percentage of students who improved or maintained from one year to the next on the statewide summative assessments in English and language arts and mathematics
- Graduation Rate looks at the percentage of students who graduated from high school with a diploma in four or five years.
- English Learner Progress calculates the percentage of English learners who meet or exceed their growth target toward attaining English language proficiency. English learners are students who have the influence of a language other than English.
- Chronic Absenteeism (School Quality/Student Success) looks at the percentage of students who missed less than 10% of the days they attended at the school.
- Grade 3 English Language Arts indicates how many students are proficient on the statewide summative assessment in English language arts.

An index value is determined for each school 10 students in a minimum of two indicators.

How is this school designation determined?

A school receives a designation of Comprehensive Support and Improvement- Lowest 5%

- When ranked according to their accountability index value, the lowest performing 5% of all Title I schools are identified as a Comprehensive Support and Improvement School (CSI (Lowest 5%)).
- CSI (Lowest 5%) schools will be identified annually
- CSI (Lowest 5%) schools remain in this designation for a minimum of 3 years.

Exit Criteria for This Designation

To exit this designation, a school may exit after 3 years if they:

- Meet the school's long term goals or measures of interim progress for the all students groups in academic achievement in ELA and mathematics,
- Meet the 4-year graduation rate of 66 2/3%, and
- Meet English Learner Progress growth targets (as applicable).

What are CSI (lowest 5%) schools required to do?

CSI (Lowest 5%) schools will develop a school improvement plan with the input of local stakeholders (parents, school staff, community members, students, etc.) to address the six indicators, reasons for designation, and identified local needs. The plan will include interventions to improve student performance.

Supports Available for CSI (Lowest 5%) Schools

These schools have access to school improvement funds to assist in the implementation of the school improvement plan. In addition, a school improvement coach will be assigned to support school improvement efforts, as resources allow.

These schools continue to have access to all the general supports provided by the district and DEED.





The Compass

